

# Model 450 SERIES II ARTICULATING BOOM LIFTS



# Features

Articulating Jib (450AJ only) 4 ft 1 in. (1.24 m) 30 x 72 in. (0.76 x 1.83 m) Platform Side Entry **180 Degree Hydraulic Platform Rotator** Platform Console Machine Status Light Panel\* **110V-AC Receptacle in the Platform** 5 Degree Tilt Alarm/Indicator Light **Rim Protector Lug Tread Tires** Swing Out Engine Module **Gull-wing Turntable Hoods 12V-DC Auxiliary Power** Hourmeter **Hydrostatic Drive Proportional Controls Control ADE® System** Lifting/Tie Down Lugs Horn **Oscillating Axle Cast Aluminum Control Box** Motion Alarm

\* Provides indicator lights at platform control console for system distress, low fuel, 5 degree tilt light, and foot switch status

# Accessories & Options

30 x 60 in. (0.76 x 1.52 m) Platform **Inward Swinging Self Closing Gate** Mesh to Top Rail—Bolt-on Aluminum 1/2 in. Air Line to Platform Soft Touch System 12 x 16.5 Lug Tread Tires Foam-Filled Tires Non-Marking Tires **AC** Generator **Flashing Amber Beacon** 43.5 lb (19.73 kg) Propane Tank Cold Weather Kit<sup>1</sup> Hostile Environment Kit<sup>2</sup> Arctic Package<sup>3</sup> Light Package **Platform Worklights Operator Tool Tray** Accessories

## SkyPower<sup>®</sup> Package

- SkyWelder<sup>®</sup> Package
- SkyCutter® Package
- 1. Includes battery blanket, hydraulic tank heater, block heater (Ford), glow plugs (Deutz)
- 2. Includes boom wipers, cylinder bellows and console cover
- Includes arctic hydraulic hoses (drive and steer only) and main boom cable, arctic hydraulic oil, extreme cold engine oil, fuel conditioner, engine block heater, battery blanket, glow plugs, hydraulic tank heater, and oversized footswitch.
- Note: Some options may increase lead time, and some option combinations may not be available.



### **Increased Productivity**

- Larger work envelope on jib and non-jib models
- Standard articulating jib on the 450AJ increases access in confined spaces
- Improved rough terrain capabilities with 45% gradeability
- Industry leading duty cycles

### **Enhanced Control**

- Exclusive Control ADE® (Advanced Design Electronics) system for better performance with improved serviceability
- Common control system to other JLG combustion-powered boom lifts for reduced training
- Provides better fuel efficiency to lower costs and increase uptime

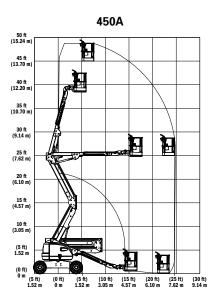
### Improved Maintainability

- Enhanced electrical and hydraulic systems minimize wiring and hoses, reducing wear and maintenance
- Control ADE system minimizes the number of wires and connections

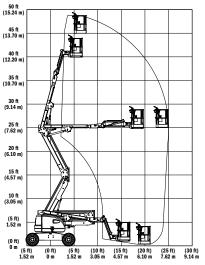


# Model 50 SERIES II 4 **ARTICULATING BOOM LIFTS**

# **Specifications**



450AJ



### Reach

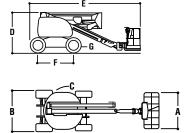
Keach	
Platform Height	45 ft (13.72 m)
Horizontal Outreach	24 ft 6 in. (7.47 m)
Up and Over Height	24 ft 10 in. (7.57 m)
Swing	360 Degrees Non-Continuous
Platform Capacity	coo Dogroco Non continuous
Unrestricted	500 lb (227 kg)
Platform Rotator	180 Degrees Hydraulic
Jib (450AJ Only)	4 ft 1 in. (1.24 m)
Range of Articulation	144 Degrees (+74, -70)
Dimensions	
A. Platform Size	30 x 72 in. (0.76 x 1.83 m)
B. Overall Width	7 ft 8.25 in. (2.34 m)
C. Tailswing (working condition) Zero	
D. Stowed Height	7 ft 6 in. (2.29 m)
E. Stowed Length	22 ft (6.71 m)
E. Wheelbase	7 ft 8 in. (2.34 m)
G. Ground Clearance	11.5 in. (29 cm)
Weight	11.5 III. (2.9 CIII)
450A	12,750 lb (5,783 kg)
450AJ	
	13,250 lb (6,010 kg)
Max. Ground Bearing	
450A	65 psi (4.6 kg/cm <sup>2</sup> )
450AJ	65 psi (4.6 kg/cm²)
Chassis	
Drive Speed 2WD	3.5 mph (5.6 kmph)
Drive Speed 4WD	4.5 mph (7.2 kmph)
Gradeability 2WD	30%
Gradeability 4WD	45%
Tires	33/1550 x 16.5 Superwide
Axle Oscillation	5.5 in. (13.97 cm)
Turning Radius (Inside	
6 ft 7 in./16 ft 5 in (2.0 m/5.0 m)	
0117111./10110110111(2.0111/0.0111)	

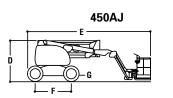
### **Power Source**

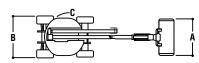
**Dual Fuel Engine** GM Vortec 3000 MPFI **Diesel Engine** Deutz D2011L03 Fuel Tank Capacity Hydraulic Reservoir Auxiliary Power

82 hp (61 kW) 49 hp (36.4 kW) 16.5 gal. (62.5 L) 27 gal. (102.2 L) 12V DC

### 450A







# The JLG "1 & 5" Warranty

JLG Industries, Inc. backs its products with its exclusive "1 & 5" Warranty. We provide coverage on all products for one (1) full year, and cover all specified major structural components for five (5) years. Due to continuous product improvements, we reserve the right to make specification and/or equipment changes without prior notification. This machine meets or exceeds applicable OSHA Regulations in 29 CFR 1910.67, 29 CFR 1926.453, ANSI A92.5-2006, and CSA Standard CAN3-B354.2-M82, as originally manufactured for intended applications.



## JLG Industries, Inc. 1 JLG Drive

McConnellsburg, PA 17233-9533 Telephone 717-485-5161 Toll-free in US 877-JLG-LIFT Fax 717-485-6417 www.jlg.com An Oshkosh Corporation Company

Form No.: SS-450A-0107-10M Part No.: 3131117 R061208 Printed in USA